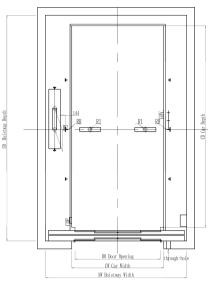
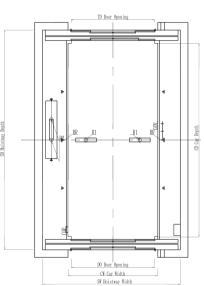


## HOISTWAY PLAN

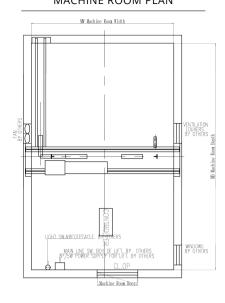
## HOISTING HOOK, BY OTHERS OVE (001 HAD) AND (ALT - LABRER (001 HAD)

## HOISTWAY PLAN





## MACHINE ROOM PLAN



CAPACITY	CAR			DOOR		SHAFT		Through
Load	Туре	Width	Depth	Type	Opening	Width	Depth	Opening
kg	СТ	CW	CD	DT	DO	HW	HD	TD
3000	Deep	2400	5500	4CO	2200	3800	6000	6200
4000		2600	6200		2400	4100	6700	6840
5000								

Max Travel: 40m

ELEVATION

5000kg design applicable for load of forklift enter into car for handling goods.

Speed	Capacity	Overhead	Pit	Car Clear Height	Door Height
m/s	kg	mm	mm	mm	mm
0.5	3000	5000	1600	2300 without suspension ceiling	2200
	4000				
	5000			2500 without suspension ceiling	2400